

MECIUS FORUM

For the latest in red meat R&D

Managing and monitoring your feed: Australian Feedbase Monitor

Alastair Rayner
National Extension & Adoption Manager
Cibo Labs







The Australian Feedbase Monitor

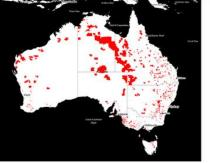
Overview

The AFM is a \$4.7m co-funded (50:50) investment by Cibo Labs and the MLA Donor Company to deliver industry-wide benefits

Objective, consistent and repeatable feedbase assessments for every farm, every month

Creating a foundation for "spatially-enabling" the industry.








National industry reporting

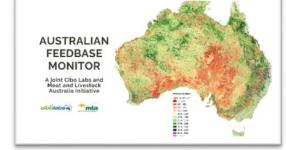


Field data collection systems





Paddock pasture monitoring



National, state, industry services



Farm and supply chain reporting / benchmarking



CeresTag animal tracking



Farm mapping systems



Long-term collaborative R&D



Cross industry integration

The Cibo Team



Phil TickleCo - Founder & GM

Phil has over 30 years experience in the application of geospatial and remote sensing solutions focused on natural resource management, agriculture and climate change.





Dr Peter Scarth

Co-Founder & Principal Research Scientist

Peter is a world-leading scientist in full stack remote sensing across terrestrial and aquatic environments.



Nik HenrySenior GeoSpatial Analyst

Nik is a Business Analyst with 15+ years experience, working in spatial systems development come platform management and tech support roles.



The Team Behind Us



Alastair Rayner

National Extension & Adoption Manager

Alastair is a highly regarded extension specialist. His career includes 17 years with NSW DPI and 10 years operating RaynerAg





Jess Paton

Customer Support Manager (Grazing Technologies)

Jess has experience in livestock production, genetics and reproduction, customer service and support, administration and data management



Wendy Gill Extension and Support Team

Wendy has worked in the Agricultural Advisory and extension space for more than 20 years, She has extensive experience and qualifications in mixed farming agricultural systems, livestock production



What we know

84% of producers undertake regular pasture asessments



40% of producers assess their pastures on a weekly basis




75% of producers rely on visual assessment & previous experience








However,



In the past 5 years - 29% of producers have had to make unplanned destocking decisions at least twice



63% of producers forced into this position had to make unplanned sales

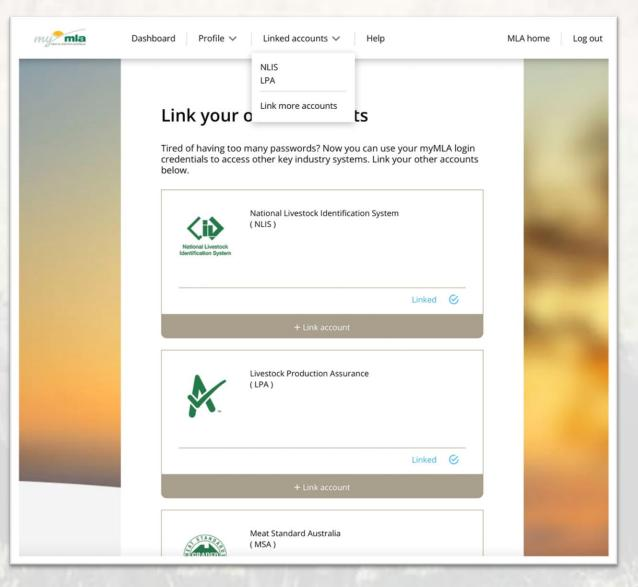
48% of producers said they had lost money on sales as a result





Who can use the system?

- It is free to all MLA members
- Non-member Levy Payers can subscribe for \$99/year
- Users simply need to link their active LPA Account to their MyMLA Account.

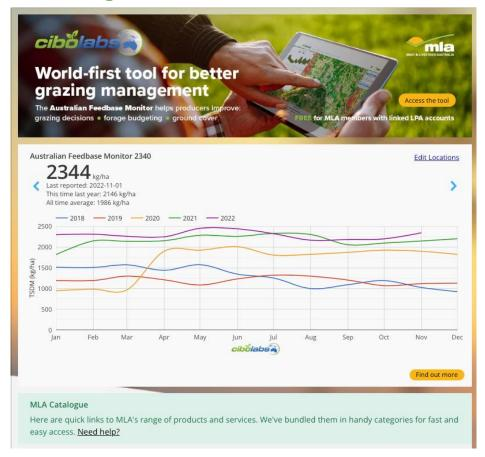






Using the AFM

Getting started





Create myMLA Account

A myMLA account will allow you to access all your MLA information



Link your LPA Account

Your LPA is needed to link your property or properties. You can link through the myMLA account



Access the AFM

Click on find out more go to the Cibo page



Complete your details

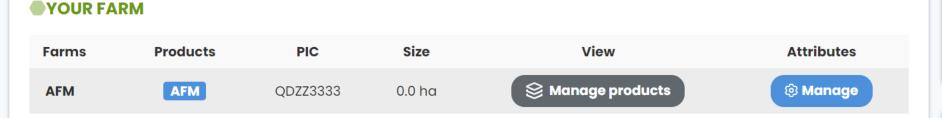
Enter your profile, location and land parcels





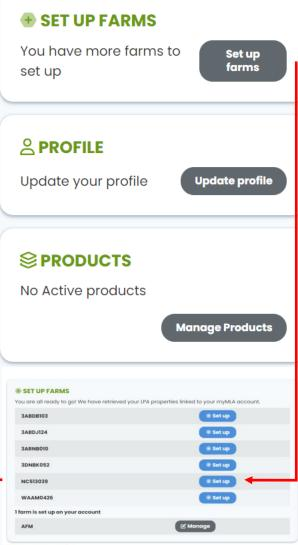
AFM Dashboard

cibolabs



• Farm setup Show layers 1. Farm Details 92 / SP14(59 / AB 55 AFM Demo 9/AB100 17 / AB158 2. Farm Address 8/AB172 /AB158 Street Address 1/AB 2/AB194 214982 Roma Taroom Road Suburb Taroom State Postcode Select your land QLD 4420 parcels to create "Spatial PICS" 3. Select Parcels Locate your property on the map and select 10 km = Leaflet | © OpenStreetMap contributors, PSMA Australia, © Cibolabs one or more polygons that make up your **Get more info Compare AFM and PastureKey**

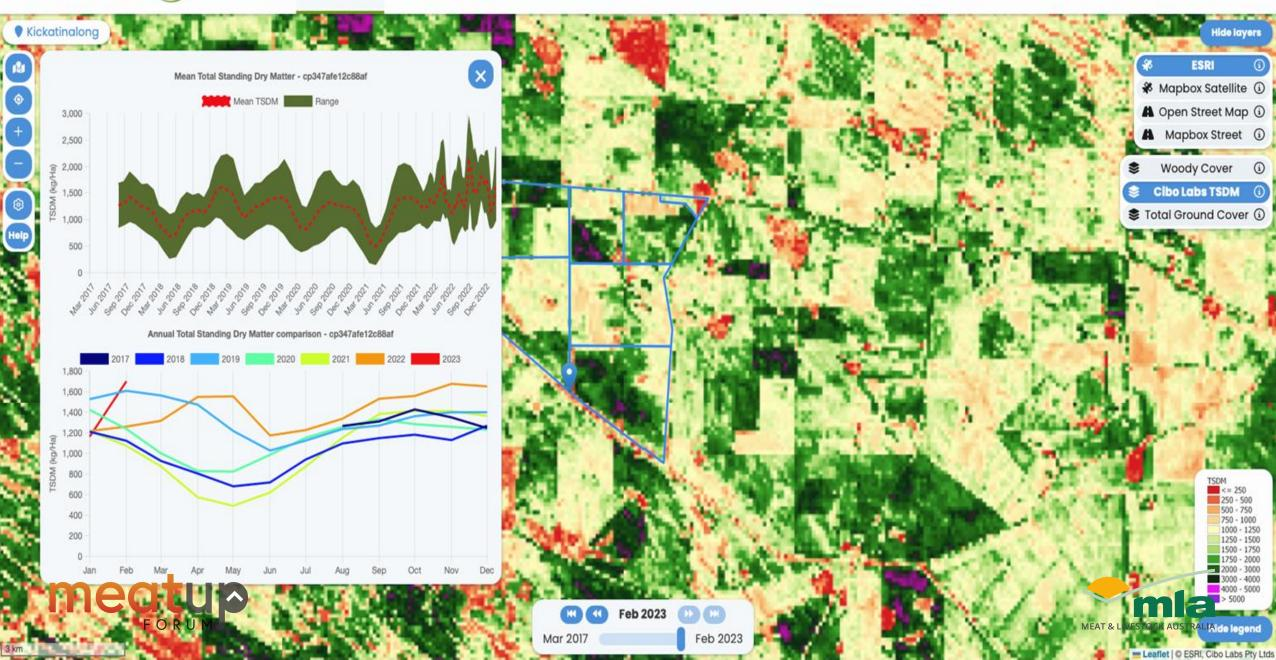
Link your PICS



Go to my dashboard

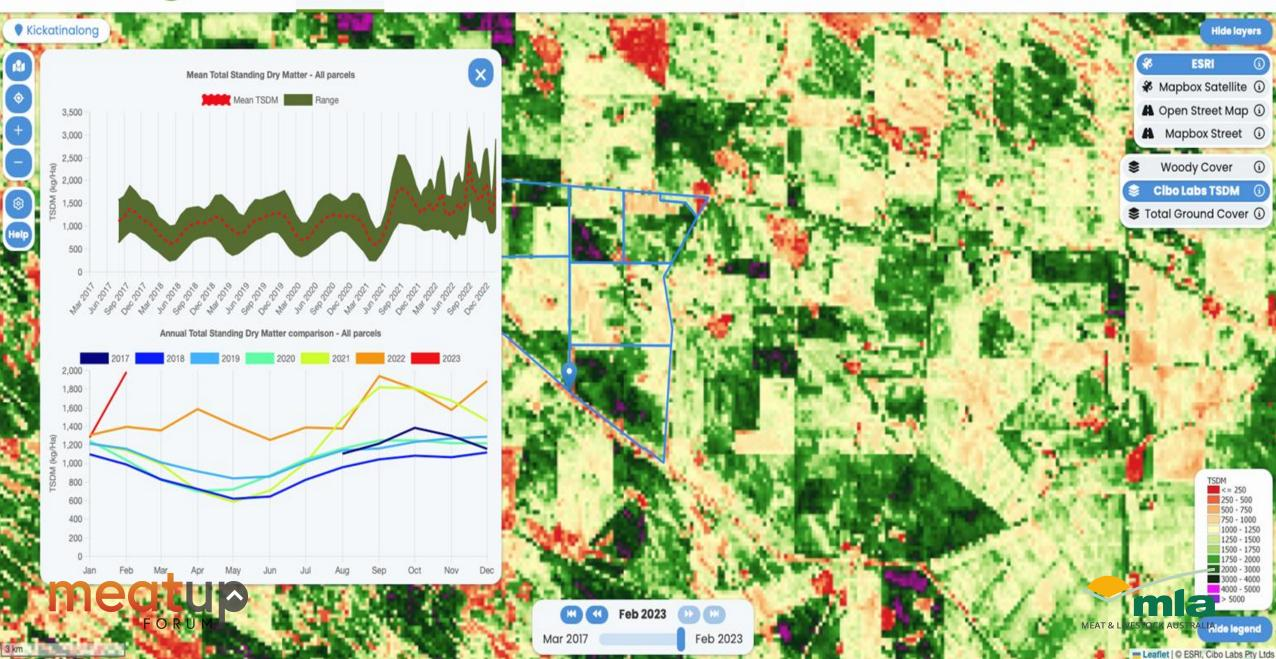






About





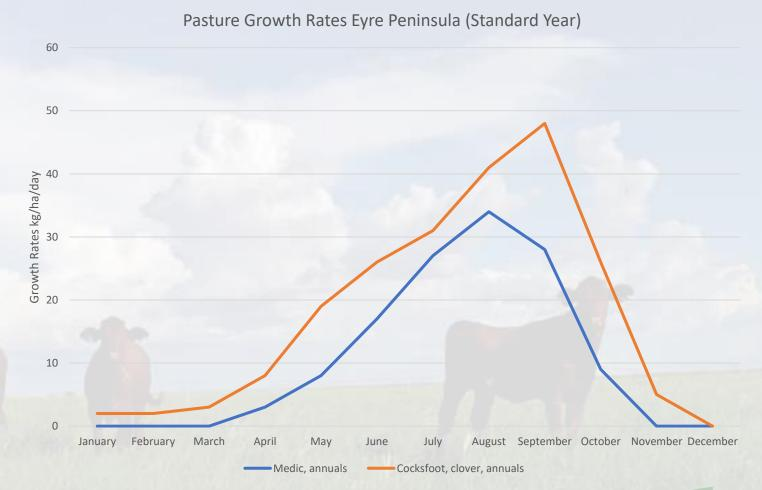


Strategic Applications

Aligning annual calendars with regional data

 Doesn't always show the local variations or changes

 These differences can be significant for individual producers





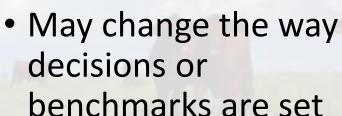


Strategic Applications

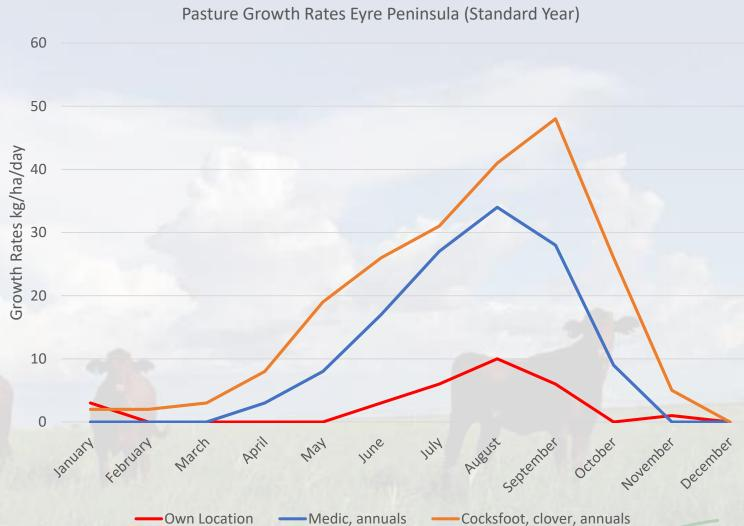
 Individual growth rates do vary

 This can allow reflection on timing of key events

decisions or benchmarks are set







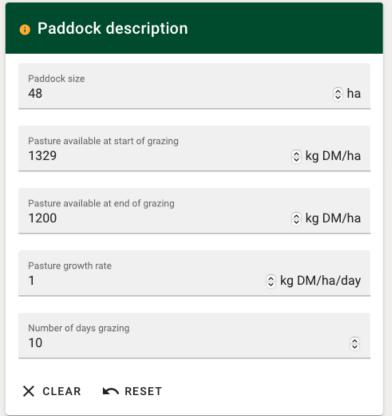
Tactical Applications

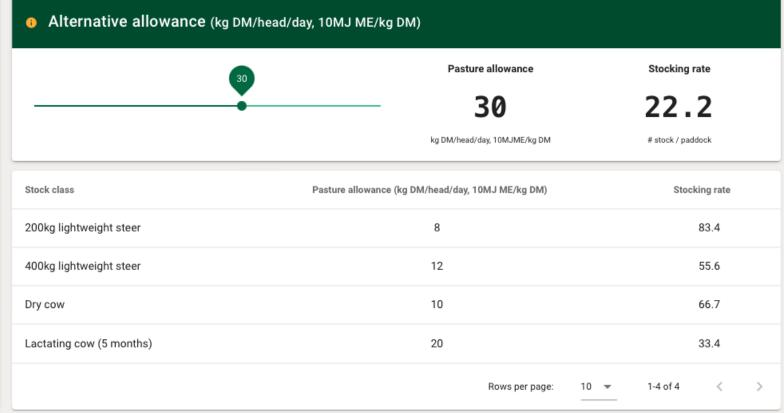
- Provides a reliable starting point for budgeting
- Ensures consistency in data
- Increase confidence in decisions
- The MLA Feedbase Budgeting Tool is a good start



Field	Data
Paddock	
a) Paddock size	48≎ ha
b) Current feed on offer (FOO)	1329€ Kg DM/ha
c) Pasture quality	60% dig, 8.2 MJ ME/kg - Gone to seed 💢 💌
d) Consumption wastage factor	150 9
e) Pasture growth	1⊕ Kg DM/ha/da
f) Desired FOO when animals removed	1200⊕ kg DM/h
Stock 1	
Stock type	Cows × ▼
Average weight	600 kg/Hd × 🕶
Physiological state	Early Lactation (2 Months) 🗶 💌
Twins / singles / not applicable	Not Applicable X 🔻
g) Number of animals grazing	603
h) Estimated pasture intake (kg DM/Hd/day)	10.2
Maintenance energy required (MJ ME/Hd/day)	167
Stock 2 (optional) V	
Stock 3 (optional) V	
Results	
m) Feed on offer (Kg DM/ha)	129
n) Daily intake per ha + wastage (Kg DM/ha/day)	14.6
o) Change in feed on offer (Kg DM/ha/day)	-13.6
Number of days paddock will last	9.5

MLA Stocking Rate Calculator









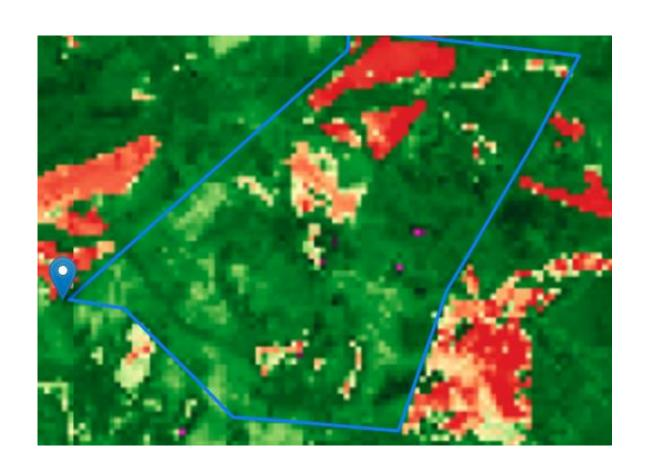
Take advantage of the MLA tools

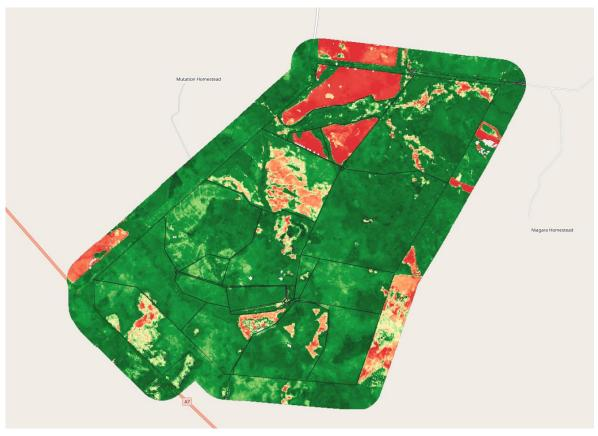
LPA & NVDS NLIS MSA Explore our Tailored Services > myMLA: Access MLA's catalogue of products and services. All in one place. SIGN UP NOW Search MLA Q myMLA sign up myMLA log in Prices & Markets Research & Development Tools, Resources & Training Integrity & Compliance Marketing Beef & Lamb News & Events About MLA **OTHER CONTENT** RESOURCE HUBS **TOOLS & CALCULATORS** TRAINING & WORKSHOPS Livestock Australian Feedbase Monitor Goats hub MLA Publications Feedbase Feed Calculators Profitable grazing systems Creative commons licenses Sustainability Pasture Tools and Calculators **EDGEnetwork** Climate Cost of Production Calculators Productivity and Profitability webinars Mental health Climatic Impact tools Meatup forums Producer demonstration sites Weed control Calving histogram calculator See all tools & calculators → Seasonal hubs BredWell FedWell workshops Persistent pastures Beefup forums See all hubs → The toolbox online training Livestock advisor updates Livestock advisor essentials See all training & workshops →





Upgrades – what changes









Feed budgets

- Moving from AFM to PastureKey
- Paddock level (10m²) resolution
- 15 day rolling average
- Data sharing across platforms such as AgriWebb







Take home messages

- The AFM offers all producers access to accurate, regular and objective assessments
- Access is free to MLA members (make sure your details are correct with MLA membership if you receive a message saying you are not recognised)
- MLA Help Desk on 1800 865 255 or send an email to membership@mla.com.au
- Use the information to add value & accuracy to your decisions & with other tools such as feed budget & stocking rate calculators





Tools and resources

• www.cibolabs.com.au

• www.mla.com.au/mymla

https://www.mla.com.au/extension-training-and-tools/





CIBO LABS

Email Address

support@cibolabs.com.au www.cibolabs.com.au

f CiboLabs



